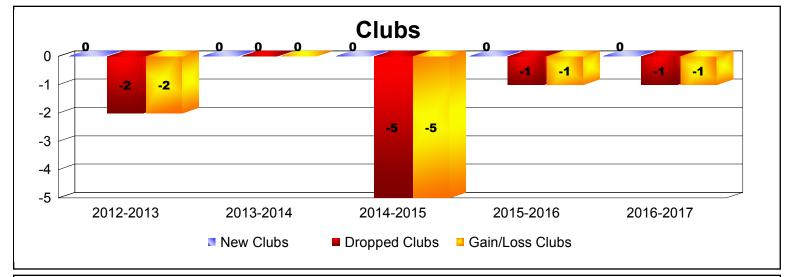
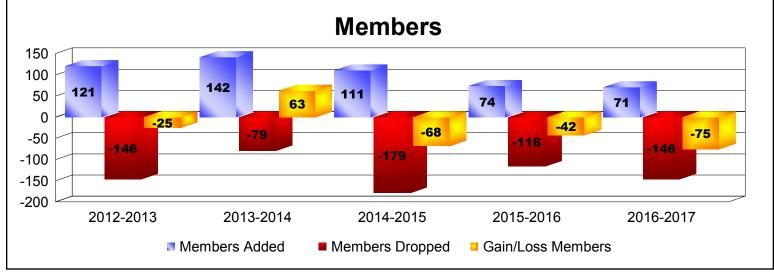
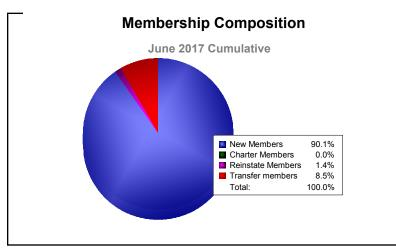
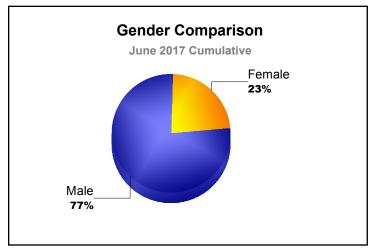
District 5M 13 As of June 2017 Cumulative

| Year | New Clubs | Dropped Clubs | Gain/ Loss Clubs | New Members | Charter Members | Reinstate Members | Transfer Members | Total Member Added | Total Members Dropped | Gain/ Loss Members |
|-----------|--------------|------------------|------------------------|----------------|--------------------|----------------------|---------------------|--------------------------|-----------------------------|--------------------------|
| 2012-2013 | 0 | -2 | -2 | 107 | 0 | 6 | 8 | 121 | -146 | -25 |
| 2013-2014 | 0 | 0 | 0 | 128 | 0 | 7 | 7 | 142 | -79 | 63 |
| 2014-2015 | 0 | -5 | -5 | 77 | 4 | 3 | 27 | 111 | -179 | -68 |
| 2015-2016 | 0 | -1 | -1 | 59 | 3 | 4 | 8 | 74 | -116 | -42 |
| 2016-2017 | 0 | -1 | -1 | 64 | 0 | 1 | 6 | 71 | -146 | -75 |
| Average | 0 | -2 | -2 | 87 | 1 | 4 | 11 | 104 | -133 | -29 |









MBR0065 Page 1 of 1 7/21/2017 12:48:16PM